

53226 Thrust ball bearings, single direction

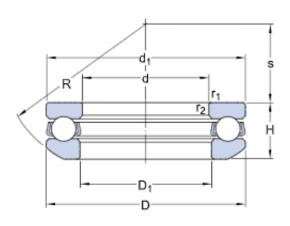
Thrust ball bearings, single direction

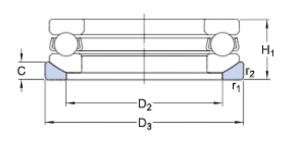
Bearing data Tolerances, table 1

Bearing interfaces
Seat tolerances for standard conditions,

Tolerances and resultant fit

Technical specification





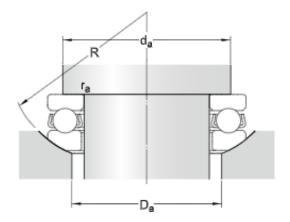
DIMENSIONS

d	130 mm Bore diameter	
D	190 mm Outside diamete	
Н	47.9 mm	Height
H_1	53 mm	Height bearing including seat washer
d_1	≈ 187 mm	Outside diameter shaft washer
D_1	≈ 133 mm	Inner diameter housing washer
D_2	160 mm Inner diameter sphered seat washe	
D3	195 Outside diameter sphered housing washer	
С	17 mm	Height sphered housing washer
R	140 mm	Radius sphered housing washer
S	67 mm	Centre height housing washer sphere
r _{1,2}	min. 1.5 mm	Chamfer dimension washer

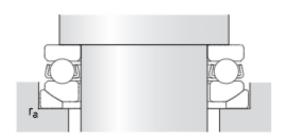
ABUTMENT DIMENSIONS







d _a min. 166 mm	Abutment diameter shaft
D _e max. 160 mm	Abutment diameter housing
r _a max. 1 mm	Fillet radius



CALCULATION DATA

С	186 kN	Basic dynamic load rating
C_0	585 kN	Basic static load rating
P_{u}	17 kN	Fatigue load limit
	1 300 r/min	Reference speed
	1 800 r/min	Limiting speed
А	1.8	Minimum load factor

MASS

ASSOCIATED PRODUCTS

